Amphibia-Reptilia

Morphometric characteristics of Alpine salamanders: a support for subspecies validation and conservation?

Emina Šunje^{1,2,3,*}, Raoul Van Damme³, Dušan Jelić⁴, Maria Mueller⁵, Rifat Škrijelj¹, Véronique Helfer^{5,6}

Abstract. The subspecies concept is not only useful to assess the evolutionary history of species and therefore describe their evolutionary potential, but it also has corollaries for defining conservation units and their management. Within Alpine salamanders, the subspecies status of *Salamandra atra prenjensis*, isolated in the Dinarides from its nominal subspecies *Salamandra atra atra* that occurs in the Alps, has been under debate. To remediate this fuzzy taxonomy, the present study investigates 14 morphological traits of Alpine salamanders originating from Austria and from Bosnia and Herzegovina (B&H). Multivariate analyses support a geographical structuring of morphological variation and the differentiation between the Dinaric (B&H) and Alpine (Austrian) populations. Within populations, a different correlation pattern among traits is registered, reflecting the distinct genetic architecture of multivariate phenotypes. This morphometric study supports recent molecular evidences of a strong differentiation between the Dinaric and Alpine populations and pleads in favour of the separate subspecies status, although a wider sampling of other populations and the inclusion of additional characters would be necessary to reinforce this conclusion. The recognition of *Salamandra atra prenjensis* as a distinct subspecies would highly contribute to the better conservation of this emblematic salamander.

Keywords: Alps, conservation status, Dinarides, salamander evolution, salamander morphology, taxonomy.

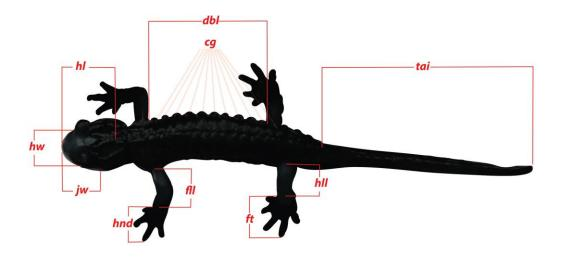
- 1 Faculty of Natural Science, University of Sarajevo, Zmaja od Bosne 33-35, 71000 Sarajevo, Bosnia and Herzegovina
- 2 Herpetological Association in Bosnia and Herzegovina, ATRA (BH-HU: ATRA), Urijan dedina 137, 71000 Sarajevo, Bosnia and Herzegovina
- 3 Laboratory of Functional Morphology, University of Antwerpen, Universiteitsplein 1, 2610 Wilrijk, Belgium
- 4 Croatian Institute for Biodiversity, HIB, Maksimirska cesta 129/5, 10000 Zagreb, Croatia
- 5 Department of Organismic Biology, University of Salzburg, Hellbrunnerstrasse 34, 5020 Salzburg,
 Austria

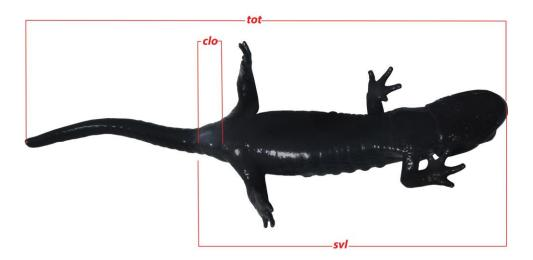
6 - Current address: Department of Ecology, Leibniz Centre for Tropical Marine Research

(ZMT), Fahrenheitstraße 6, 28359 Bremen, Germany

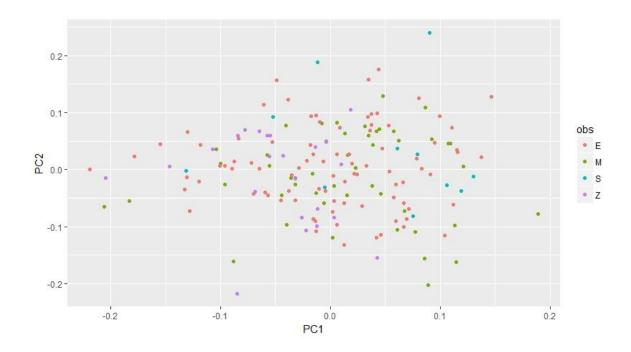
*Corresponding author; sunje.emina@gmail.com

Supplementary material





Supplementary figure S1. Dorsal and ventral view of observed morphological traits (full trait names are given in table 1 - see text).



Supplementary figure S2. PCA analysis of B&H individuals taken by multiple observers suggests no observer effect on the measurments. Observer: E is the common observer of the two populations.

Supplementary table S1. Number of males (Nm) and females (Nf) sampled in each location. The total number of individuals measured by the common observer of both populations (Nob) is mentioned as indicative information. B&H – Bosnia and Herzegovina.

Population	Subpopulation	Location	Nm	Nf	Nob
В&Н	Prenj	Kopilice	11	18	29
В&Н	Prenj	j Podotiš 23		26	32
В&Н	Prenj	Zakantar	13	18	0
В&Н	Prenj	Osobac	4	4	8
В&Н	Prenj	Soplje	2	5	3
В&Н	Čvrsnica	Ledeno jezero	34	25	16
Austria	Bluntautal	Nördlichen	8	15	3
	Diulitautai	Kalkalpen (Golling)	8	13	3
Austria	Tappenkarsee	Radstädter Tauern	23	16	11

Supplementary table S2. Intra- and inter-class correlation coefficient (ICC/R) for the two observers (class), as assessed based on variances of linear mixed models of repeated measurments for all traits (see e.g. table 1 for full names).

Observer	clo	fll	cg	hl	hll	tot	hw	hnd	svl	jw	fl	ta	dbl
intra ICC	0.92	0.90	1	0.93	0.88	0.99	0.94	0.91	0.98	0.96	0.94	0.98	0.84
inter ICC	0.50	0.90	0.7	0.90	0.88	0.99	0.93	0.91	0.97	0.96	0.94	0.97	0.84

Supplementary table S3. Number of individuals from each subpopulations with the respective number of costal grooves (cg; column names reffer to the range for cg: 9–15 – see table 1)

Subpopulation	9	10	11	12	13	14	15
Bluntautal	0	2	4	9	5	2	1
Tappenkar	0	2	6	17	7	7	0
Čvrsnica	1	9	31	15	2	1	0
Prenj	7	36	47	16	11	6	0